





- > SDH STM I-64.1 at 9.953Gbps
- > 10GBASE-LR/LW 10G Ethernet
- > 10G Fiber Channel

#### **Description**

ETU-Link EXCxxX-3LCD10 is compliant with the 10G Small Form-Factor Pluggable (XFP) Multi-Source Agreement (MSA), supporting data-rate of 10.3125 Gbps (10GBASE-LR) or 9.953Gbps 10GBASE-LW) and transmission distance is up to 10KM on SMF.

The transceiver module comprises a transmitter with uncooled CWDM DFB laser and a receiver with a PIN photodiode. Transmitter and receiver are separate within a wide temperature range of  $0^{\circ}$ C to +70°C and offers optimum heat dissipation and excellent electromagnetic shielding thus enabling high port densities for 10GbE systems.

### **Absolute Maximum Ratings**

Parameter	Symbol	Min	Тур	Max	Unit
Maximum Supply Voltage	Vcc3	-0.5		4.0	V
Storage Temperature	Τ <sub>s</sub>	-40		85	°C
Case Operating Temperature	T	-5		75	°C

## **Product Selection**

#### EXCxxX-3LCD10

Wavelength	хх	Clasp Color Code	Wavelength	хх	Clasp Color Code
1270nm	27	Gray	1370nm	37	Green
1290nm	29	Gray	1390nm	39	Yellow
1310nm	31	Gray	1410nm	41	Orange
1330nm	33	Purple	1430nm	43	Red
1350nm	35	Blue	1450nm	45	Brown

# Electrical Characteristics (T<sub>OP</sub> = -5 to 75 °C, V<sub>CC3</sub> = 3.13 to 3.45 Volts)

Parameter	Symbol	Min	Тур	Max	Unit		
Supply Voltage	Vcc3	3.13		3.45	V		
Supply Current	Icc3			600	mA		
Module total power	Р			2.0	W		
Transmitter	Transmitter						
Input differential impedance	R <sub>in</sub>		100		Ω		
Differential data input swing	Vin,pp	120		820	mV		
Transmit Disable Voltage	V <sub>D</sub>	2.0		Vcc	V		
Transmit Enable Voltage	V <sub>EN</sub>	GND		GND+ 0.8	V		
Transmit Disable Assert Time				10	us		
Receiver	Receiver						
Differential data output swing	Vout,pp	340	650	850	mV		
Data output rise time	t r			38	ps		
Data output fall time	t f			38	ps		
LOS Fault	V LOS fault	Vcc – 0.5		Vcc <sub>HOST</sub>	V		
LOS Normal	V LOS norm	GND		GND+0.5	V		
Power Supply Rejection	PSR				See Note 7 below		

#### Notes:

- 1) Maximum total power value is specified across the full temperature and voltage range.
- 2) After internal AC coupling.
- 3) Or open circuit.
- 4) Into 100 ohms differential termination.
- 5) 20-80 %
- Loss of Signal is open collector to be pulled up with a 4.7k 10kohm resistor to 3.15 3.6V. Logic indicates normal operation; logic 1 indicates no signal detected.
- 7) Per Section 2.7.1. in the XFP MSA Specification<sup>1</sup>.

## **Optical Characteristics**

Parameter	Symbol	Min	Тур	Max	Unit	
Transmitter						
Average Optical Power	P <sub>f</sub>	-5.0		0.5	dBm	
Optical Wavelength	λ	(X-6.5)	(X+1)	(X+6.5)	nm	
Sidemode Suppression ratio	SSR	30			dB	
Optical Extinction Ratio	ER	3.5			dB	
Transmitter and Dispersion Penalty	TDP			3.2	dB	
Average Launch power of OFF transmitter	POFF			-30	dBm	
Tx Jitter	Tx				Per 802.3ae requirements	
Relative Intensity Noise	RIN			-130	dB/Hz	
Receiver						
Receiver Sensitivity	R <sub>SENS1</sub>			-16.5	dBm	
Maximum Input Power	P <sub>MAX</sub>	+0.5			dBm	
Optical Center Wavelength	λ <sub>c</sub>	1260		1600	nm	
Receiver Reflectance	R <sub>rx</sub>			-12	dB	
LOS De-Assert				-18	dBm	
LOS Assert	LOS <sub>A</sub>	-32			dBm	
LOS Hysteresis		0.5			dB	

Notes:

1) Measured with worst ER; BER< $10^{-12}$ ;  $2^{31} - 1$  PRBS.

2) Per IEEE 802.3ae. Equivalent to -13.3 dBm average power at Infinite ER.

# **General Specifications**

Parameter	Symbol	Min	Тур	Мах	Units
Bit Rate	BR	9.95		10.5	Gb/s
Bit Error Ratio	BER			10 <sup>-12</sup>	
Max. Supported Link Length	L <sub>MAX</sub>		10		km

#### Notes:

- 1) 10GBASE-LR/LW, 1200-SM-LL-L.
- 2) Tested with a  $2^{31} 1$  PRBS

### **Environmental Specifications**

EXCxxX-3LCD10 transceivers have a commercial operating case temperature range of -5°C to +75°C.

Parameter	Symbol	Min	Тур	Мах	Units
Case Operating Temperature	T <sub>op</sub>	-5		75	°C
Storage Temperature	T <sub>sto</sub>	-40		85	°C

#### Notes:

- 1) Relative Humidity 5 85 %
- 2) Class 1 Laser Product EN 60825-1 Compliance

### **Digital Diagnostic Functions**

As defined by the XFP MSA1, ETU-LINK XFP transceivers provide digital diagnostic functions via a 2-wire serial interface, which allows real-time access to the following operating parameters:

- Transceiver temperature
- Laser bias current
- Transmitted optical power
- Received optical power
- Transceiver supply voltage

It also provides a sophisticated system of alarm and warning flags, which may be used to alert end-users when particular operating parameters are outside of a factory-set normal range.

The operating and diagnostics information is monitored and reported by a Digital Diagnostics Transceiver Controller (DDTC) inside the transceiver, which is accessed through the 2-wire serial interface. When the serial protocol is activated, the serial clock signal (SCL pin) is generated by the host. The positive edge clocks data

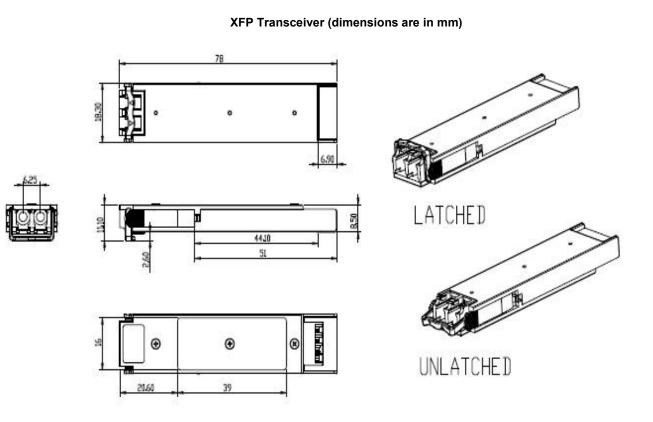
4

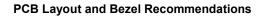
into the XFP transceiver into those segments of its memory map that are not write-protected.

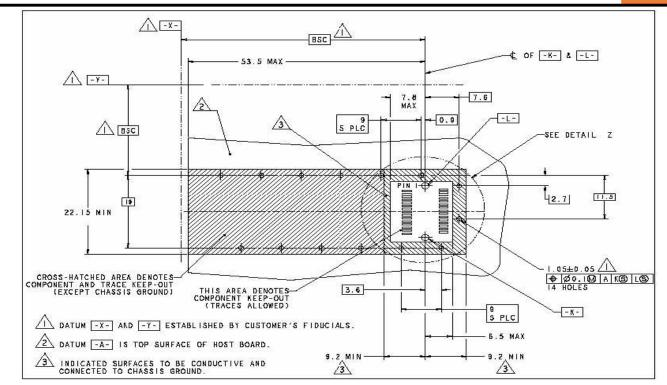
The negative edge clocks data from the XFP transceiver. The serial data signal (SDA pin) is bi-directional for serial data transfer. The host uses SDA in conjunction with SCL to mark the start and end of serial protocol activation. The memories are organized as a series of 8-bit data words that can be addressed individually or sequentially. The 2-wire serial interface provides sequential or random access to the 8 bit parameters, addressed from 000h to the maximum address of the memory.

#### **Pin Definitions**

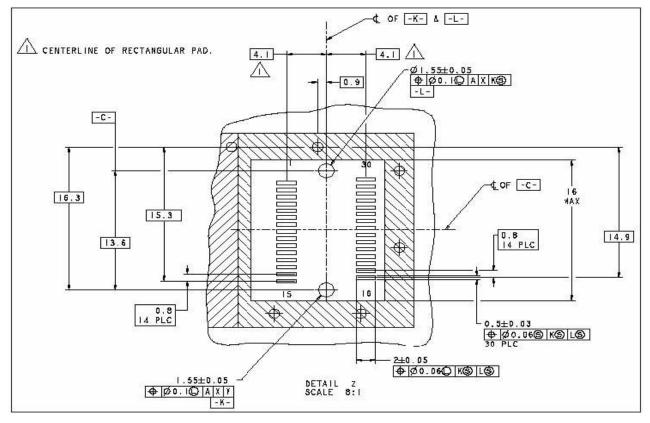
ETU-LINK's XFP transceivers are compliant with the dimensions defined by the XFP Multi-Sourcing Agreement (MSA).







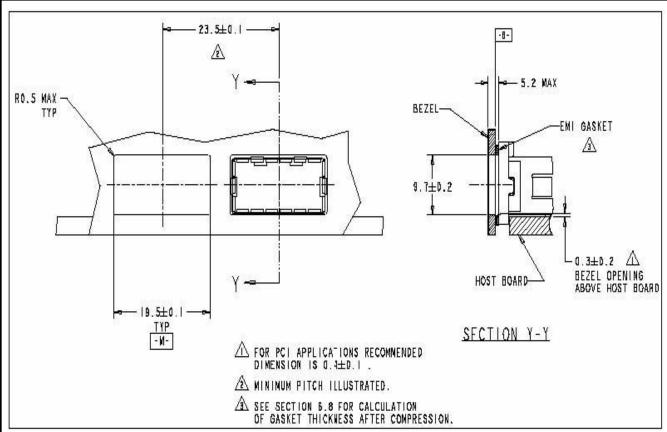
XFP Host Board Mechanical Layout (dimensions are in mm)



XFP Detail Host Board Mechanical Layout (dimensions are in mm)

6






### **Regulatory Compliance**

Feature	Reference	Performance	
Electrostatic discharge (ESD)	IEC/EN 61000-4-2	Compatible with standards	
Electromagnetic Interference (EMI)	FCC Part 15 Class B EN 55022 Class B (CISPR 22A)	Compatible with standards	
Laser Eye Safety	FDA 21CFR 1040.10, 1040.11 IEC/EN 60825-1, 2	Class 1 laser product	
Component Recognition	IEC/EN 60950, UL	Compatible with standards	
ROHS	2002/95/EC	Compatible with standards	
EMC	EN61000-3	Compatible with standards	

#### **Compatibility Test**

In order to ensure the product compatibility, our products will be tested on the switch before shipment. Our modules can compatible with many mainstream brand switches, such as Cisco, Juniper, Extreme, Brocade, IBM, H3C, HP, Huawei, D-Link, Mikrotik, ZTE, TP-Link...

Our test equipment: VOLKTEK MEN-4110, HP 2530-8G, CRS226-24G-25+RM, Catalyst 2960G Series, Catalyst 3850 XS 10G SFP+, Catalyst 3750-E Series, HUAWEI S5700Series, H3C S3100V2 Series, Juniper-EX4200, etc.



#### **Product Production Process**

# **Quality Assurance**


Continuous introduction of new equipment, produced by strict standards, strict quality inspection, to guarantee the high quality standard of each product.



**Product Initial Test** 

Switch Testing

**Product Final Test** 



Company: ETU-Link Technology Co., LTD Address: 4th Floor, C Building, JinBoLong Industrial Park, QingQuan Road, LongHua District, Shenzhen city, GuangDong Tel: +86-755 2328 4603

Addresses and phone number also have been listed at www.etulinktechnology.com. Please e-mail us at sales@etulinktechnology.com or call us for assistance.

Fiber Optic Transceivers Copyright 2011—2017 etulinktechnology.com All Rights Reserved